

embedded processors

# Intel® 186/386/486 Processors

In today's communications environment, manufacturers and developers need to bring products to market more quickly and at lower cost. With a broad-range migration path, an array of proven development tools and extended life cycles, Intel's embedded products reduce your time-to-market and protect your hardware and software investment. We are committed to providing the tools and support needed to speed design time for products ranging from handheld devices to industrial control applications.

## Intel in Communications

### Intel® x86 Embedded Processor Product Portfolio


product portfolio helps support the long life-cycle needs of embedded applications.

Intel® 186/188 processor

high performance i486™ DX4 (write-back) i486™ DX2 (write-through) low power 80L186/188 EC 80L186/188 EB i386™ EX 1486™ DX4(write-back) 80L186/188 EA i386™ SX ULP i486™ GXSF 1486™ DX2(write-through) traditional embedded 80C186/188 EC i386™ EX i486™ SX i386™ DX 80C186/188 XL 80C186/188 EA i386™ SX

Intel386™ processor

The following product portfolio includes the Intel486™, Intel386™ and Intel® 186/188 processor families. This



Intel486™ processor



## The Intel® 186/188 Processor

# Intel® 186/188 Processor Family Product Highlights

- · Large addressing space for embedded applications
- · Integration enables low-cost and low-chip-count designs
- · Use PC for easier software development and debugging
- · Improved noise margins

# Intel® 186/188 Processor Family Overview

The Intel® 186 processor family, XL, EA, EB, EC, have been accepted in a broad range of applications with more than 10,000 design wins and 100 million units shipped in the past 16 years. The Intel 186 family of products, with its wide variety of options, such as packaging, speed, voltage and memory helps when selecting necessary performance and cost requirements for embedded designs.

The core architecture for these processors is the same as that developed for the PC industry, providing software compatibility and a huge support infrastructure to the embedded designer. Industry-standard tool suites, development platforms, compilers, debuggers, emulators, textbooks and training seminars all contribute to helping an OEM get its product to market more quickly.

The Intel® Enhanced Product Family, 80C18xEX (EA/EB/EC) features an improved 1-micron static core design, and all of the enhanced products run at 25 MHz. In addition, the EX family products incorporate additional features such as serial channels, DRAM refresh control, and power management to provide more functionality. The EX core has also been enhanced to run at 3 volts.

#### Intel® 186/188 Standard Product Family

FEATURES	BENEFITS
16-bit static CPU	Performance >1 MIP
8086 instructions set	Use PC for easier software development and debugging
1-MB addressing	Large address space (for programs and data)
	can also use bank switching for >1MB
On-chip peripherals	High x86 integration enables low-cost and low-chip-count design
8-bit external bus available	Lower memory and system cost
Multiple packaging options	
68L (LCC, PLCC, PGA)	Support varied
80L (QFP, SQFP)	System requirements
CMOS inputs and outputs	Improved noise margins

### Intel® 186/188 Standard Product Family

					SYS													
SPEED	I/O	SERIAL	TIMERS/	STATIC	MGT	A20	ADD	DMA		CLK	PWR	CHIP	INTERRUPT	DRAM	INPUT			
(MHz)	PINS	PORTS	CTRS	DESIGN	MODE	GATE	SPACE	CHAN	WDT	GEN	OPTIONS	SELECT	CTLR	REFRESH	LEVELS	VOLTAGE	PACKAGE	TEM
rd Pro	duct	Family	/															
12, 20	0	NO	3	YES	NO	NO	1M	2	NO	YES	PS	13	YES	YES	TTL	5.0V	A68, N68, R68,	C, E,
																	S80, SB80	
25	0	NO	3	YES	NO	NO	1M	2	NO	YES	PS	13	YES	YES	TTL	5.0V	A68, N68, R68,	С
										Ç							S80, SB80	
_	(MHz) rd Pro 12, 20	rd Product 12, 20 0	(MHz) PINS PORTS rd Product Family 12, 20 0 NO	(MHz) PINS PORTS CTRS rd Product Family 12,20 0 N0 3	(MHz) PINS PORTS CTRS DESIGN rd Product Family 12, 20 0 NO 3 YES	SPEED I/O SERIAL TIMERS/ STATIC MGT (MHz) PINS PORTS CTRS DESIGN MODE TO Product Family 12, 20 0 NO 3 YES NO	SPEED I/O SERIAL TIMERS/ STATIC MGT A20 (MHz) PINS PORTS CTRS DESIGN MODE GATE TO Product Family 12, 20 0 NO 3 YES NO NO	SPEED I/O SERIAL TIMERS/ STATIC MGT A20 ADD (MHz) PINS PORTS CTRS DESIGN MODE GATE SPACE TO PRODUCT Family  12,20 0 NO 3 YES NO NO 1M	SPEED I/O SERIAL TIMERS/ STATIC MGT A20 ADD DMA (MHz) PINS PORTS CTRS DESIGN MODE GATE SPACE CHAN  d Product Family  12, 20 0 N0 3 YES N0 N0 1M 2	SPEED I/O SERIAL TIMERS/ STATIC MGT A20 ADD DMA  (MHz) PINS PORTS CTRS DESIGN MODE GATE SPACE CHAN WDT  Order Transport  Orde	SPEED I/O SERIAL TIMERS/ STATIC MGT A20 ADD DMA CLK (MHz) PINS PORTS CTRS DESIGN MODE GATE SPACE CHAN WDT GEN  CONTROL TO THE	SPEED I/O SERIAL TIMERS/ STATIC MGT A20 ADD DMA CLK PWR (MHz) PINS PORTS CTRS DESIGN MODE GATE SPACE CHAN WDT GEN OPTIONS  TO Product Family  12, 20 0 NO 3 YES NO NO 1M 2 NO YES PS	SPEED I/O SERIAL TIMERS/ STATIC MGT A20 ADD DMA CLK PWR CHIP (MHz) PINS PORTS CTRS DESIGN MODE GATE SPACE CHAN WDT GEN OPTIONS SELECT CONTRACTOR OF THE CONTRACT OF THE CONTRACT OF THE CONTRACTOR OF THE CONTRACT OF THE CONTRACT OF THE CONTRACT OF THE CONTRACTOR OF THE CONTRACT OF THE CONTRACT OF THE CONTRACTOR OF THE	SPEED I/O SERIAL TIMERS/ STATIC MGT A20 ADD DMA CLK PWR CHIP INTERRUPT (MHz) PINS PORTS CTRS DESIGN MODE GATE SPACE CHAN WDT GEN OPTIONS SELECT CTLR COMMODITIES TO SELECT CTLR COMMODI	SPEED I/O SERIAL TIMERS/ STATIC MGT A20 ADD DMA CLK PWR CHIP INTERRUPT DRAM  (MHz) PINS PORTS CTRS DESIGN MODE GATE SPACE CHAN WDT GEN OPTIONS SELECT CTLR REFRESH  TO Product Family  12, 20 0 NO 3 YES NO NO 1M 2 NO YES PS 13 YES YES	SPEED I/O SERIAL TIMERS/ STATIC MGT A20 ADD DMA CLK PWR CHIP INTERRUPT DRAM INPUT (MHz) PINS PORTS CTRS DESIGN MODE GATE SPACE CHAN WDT GEN OPTIONS SELECT CTLR REFRESH LEVELS  TO PRODUCT Family  12, 20 0 NO 3 YES NO NO 1M 2 NO YES PS 13 YES YES TTL	SPEED I/O SERIAL TIMERS/ STATIC MGT A20 ADD DMA CLK PWR CHIP INTERRUPT DRAM INPUT  (MHz) PINS PORTS CTRS DESIGN MODE GATE SPACE CHAN WDT GEN OPTIONS SELECT CTLR REFRESH LEVELS VOLTAGE  TO PRODUCT Family  12, 20 0 NO 3 YES NO NO 1M 2 NO YES PS 13 YES YES TTL 5.0V	SPEED I/O         SERIAL TIMERS/ TIMERS/ STATIC         MGT         A20 ADD ADD DMA         CLK PWR CHIP INTERRUPT ORAM INPUT         CHIP INTERRUPT ORAM INPUT

### Intel® 186/188 Enhanced Product Family

FEATURES	BENEFITS
3-stage power management unit	Efficient power consumption
3-V versions	Enables portable, battery-powered designs
Watchdog timer (EC only)	Ensures system integrity in hostile environment
Serial channels (EB/EC only)	Facilitates interprocessor communications and modem interface
I/O ports (EB/EC only)	Ability to communicate externally via standard protocols


### Intel® 186/188 Enhanced Product Family

	SPEED	I/O	SERIAL	TIMERS/	STATIC	MGT	A20	ADD	DMA		CLK	PWR	CHIP	INTERRUPT	DRAM	INPUT			
PRODUCT	(MHz)	PINS	PORTS	CTRS	DESIGN	MODE	GATE	SPACE	CHAN	WDT	GEN	OPTIONS	SELECT	CTLR	REFRESH	LEVELS	VOLTAGE	PACKAGE	TEMI
Intel® Enhanc	ed Pro	oduc	t Famil	<b>V</b>															
80C186EA/188EA		0	NO NO	3	YES	NO	NO	1M	2	NO	YES	PS, PD, I	13	YES	YES	CMOS	5 0V	N68	С
80C186EA/188EA	13, 20	0	NO	3	YES	NO	NO	1M	2	NO	YES	PS, PD, I	13	YES	YES	CMOS	5.0V	N68	Е
80L186EA/188EA	13	0	NO	3	YES	NO	NO	1M	2	NO	YES	PS, PD, I	13	YES	YES	CMOS	3.0V	N68	Е
80C186EB/188EB1	25	16	2	3	YES	NO	NO	1M	0	NO	YES	PD, I	10	YES	YES	CMOS	5.0V	N84, S80, SB80	С
80C186EB/188EB	13, 20	16	2	3	YES	NO	NO	1M	0	NO	YES	PD, I	10	YES	YES	CMOS	5.0V	N84, S80, SB80	Е
80L186EB/188EB	16	16	2	3	YES	NO	NO	1M	0	NO	YES	PD, I	10	YES	YES	CMOS	3.3V	N84, S80, SB80	С
80L186EB/188EB	13	16	2	3	YES	NO	N0	1M	0	NO	YES	PD, I	10	YES	YES	CMOS	3.0V	N84, S80, SB80	Е
80C186EC/188EC	25	22	2	3	YES	NO	NO	1M	4	YES	YES	PS, PD, I	10	YES	YES	CMOS	5.0V	KU100, S100,	С
														(8259A)				SB100	
80C186EC/188EC	13, 20	22	2	3	YES	NO	NO	1M	4	YES	YES	PS, PD, I	10	YES	YES	CMOS	5.0V	KU100, S100,	Е
														(8259A)				SB100	
80L186EC/188EC	16	22	2	3	YES	NO	NO	1M	4	YES	YES	PS, PD, I	10	YES	YES	CMOS	3.3V	KU100, S100,	С
														(8259A)				SB100	
80L186EC/188EC	13	22	2	3	YES	NO	NO	1M	4	YES	YES	PS, PD, I	10	YES	YES	CMOS	3.0V	KU100, S100,	Е
														(82SgA)				SB100	

¹Product is guaranteed to 20 MHz 4V







## The Intel386™ Processor

### Intel386™ Processor Family **Product Highlights**

- · 32-bit cores
- · Enhanced functionality for the embedded processor market
- · Compatible with DOS and standard graphical windowing operation environments
- · 100% binary-compatible with the Intel186/188 CPU
- · Available in both commercial and extended temperatures

### Intel386™ Processor Family Overview

Intel386™ processors have provided the computer industry with reliability and high performance. Initially built as the host CPU for PCs, these processors are still readily available and continue to provide high-performance, 32-bit processing power for embedded applications. Thanks to a static Intel386 processor core design, the pin-for-pin compatible family enables higher performance and lower power and voltage capabilities for embedded systems.

### Intel386™ SX, DX, SXTA Processor Overview

The dynamic Intel386™ SX microprocessor is an entry-level processor with a 16-bit external data bus and a 24-bit external address bus. It provides the performance benefits of a 32-bit architecture with the cost savings of a 16-bit hardware system. The static Intel386 SX microprocessor is a pin-for-pin replacement for the dynamic Intel386 SX processor. The static design offers clock freeze mode, higher speed operation and extended temperatures. This device is commonly called 80386SSX or 80386SXTA.

The dynamic Intel386 DX microprocessor is designed for single-user, multitasking applications. The 32-bit registers and data paths support 32-bit addresses and data types. It addresses 4 gigabytes of physical memory, and 64 terabytes of virtual memory. It offers a 50% performance increase over the Intel386 EX and SX processors.

#### Intel386™ Processor Family

FEATURES	BENEFITS
32-bit CPU	Performance processing at 5 to 10 MIPS
80386 Instruction set	Compatibility with all PC applications, development and operating system software
16MB-4GB addressability	Head room for software growth for future system product enhancements
Protected Mode	Provides restricted access privileges
SL enhanced SMM support	Application independent power management

#### Intel386™ Processors

						SYS													
	SPEED	1/0	SERIAL	TIMERS/	STATIC	MGT	A20	ADD	DMA		CLK	PWR	CHIP	INTERRUPT	DRAM	INPUT			
PRODUCT	(MHZ)	PINS	PORTS	CTRS	DESIGN	MODE	GATE	SPACE	CHAN	WDT	GEN	OPTIONS	SELECT	CTLR	REFRESH	LEVELS	VOLTAGE	PACKAGE	TEMP
Intel386™	' Process	or Fai	mily																
80386SX	20, 25, 33	0	NO	0	NO	NO	NO	16M	0	NO	NO	NO	0	NO	NO	TTL	5.0V	NG100	С
80386DX	20, 25, 33	0	NO	0	NO	NO	NO	4G	0	NO	NO	NO	0	NO	NO	TTL	5.0V	A132, NG132	C
80386SXTA	25, 33, 40	0	NO	0	YES	NO	NO	16M	0	NO	NO	NO	0	NO	NO	TTL	5.0V	KU100	C, E
003003X1A	23, 33, 40	0	IVO	0	ILO	IVO	INO	TOW	0	IVO	NO	NO	0	IVO	IVO	TIL	3.00	KOTOO	U, L

#### PACKAGING:

Power Options: PD = Power Down, PS = Power Save, I = Idle

Temperature Ranges: (Degrees Centigrade) C = Commercial (0 to 70°C), E = Extended (-40 to 85°C)

# Integrated Intel386™ EX Processor Overview

The high integration of the Intel386™ EX processor provides many of the peripheral devices previously found with personal computers. To add further value to the system, the Intel386 EX processor implements embedded peripheral functions such as interrupt controllers, chip-select generation, 16-bit timers and counters, DRAM refresh, watchdog timer, serial ports, etc. The integration of the Intel386 EX microprocessor significantly reduces system complexity and hardware design time. The Intel386 EX processor provides 26 address bits for a total of 4 gigabytes. Also given the same clock rate, the Intel386 EX processor performs up to three times faster than that of an Intel186 processor. Since the EX has an Intel® 80386 core, it is

code-compatible with Intel186 processors, making it a logical upgrade processor to run your existing software. The System Management Mode (SMM) is built into the Intel386 EX processor. SMM is typically used to execute specific routines for power management. After entering SMM various parts of a system can be shut down or disabled to minimize power consumption. SMM operates independently of other system software, and can be used for additional purposes, too. The Intel386 EX processor also has a power management unit that offers Idle mode and Powerdown mode. The power management modes available on the embedded Intel386 EX micro-processors make it ideal for battery powered, portable applications.

### Integrated Intel386™ EX Processors

FEATURES	BENEFITS
PC-compatible peripherals	Easy portability of application software developed on a PC
16450-compatible serial ports	Standard protocol familiar and well supported within the industry
DMA-supported serial transfers	Reduces CPU load
Dynamic bus sizing enables interface to 8- or 16-bit peripherals	Lowers total system cost
Synchronous serial I/O	Provides higher data transfer rates (baud rate generator on-chip) v
	standard Intel386™ processors
JTAG boundary scan	Allows for in-system processor diagnostics

### Integrated Intel386™ EX Processors

						SYS													
	SPEED	I/O	SERIAL	TIMERS/	STATIC	MGT	A20	ADD	DMA		CLK	PWR	CHIP	INTERRUPT	DRAM	INPUT			
PRODUCT	(MHZ)	PINS	PORTS	CTRS	DESIGN	MODE	GATE	SPACE	CHAN	WDT	GEN	OPTIONS	SELECT	CTLR	REFRESH	LEVELS	VOLTAGE	PACKAGE	TEM
Integrated	Intel386	S™ Pro	ocesso	r Family	,														
80386EXTB	25	24	3	3	YES	YES	YES	64M	2	YES	NO	PD, I	8	YES (8259A)	YES	TTL	3.3V	KU132, FA144	E
000002/112								0.484	_				_	VEO (00504)	\/E0		E 01/	MINO ENGLA	_
80386EXTC	25	24	3	3	YES	YES	YES	64M	2	YES	NO	PD, I	8	YES (8259A)	YES	TTL	5.0V	KU132, FA144	







### The Intel486™ Processor

# Intel486™ Processor Family Product Highlights

- · 32-bit architecture
- · Intel SL technology
- · Static core design
- · System management mode
- · Burst bus data

# Intel486<sup>™</sup> Processor Family Overview

All Intel486™ microprocessors provide a rich instruction set for manipulating integer data. Special emphasis has been placed on providing optimized instructions for high-level languages and operating system functions. Multiple addressing modes ensure that high-level languages can be implemented in the most efficient manner possible. The integrated memory management unit supports virtual memory and demand paging. Intel486 processors are capable of addressing up to 4 gigabytes of physical memory and 64 terabytes of virtual memory. The on-chip translation lookaside buffer supports efficient paging.

The Intel486 microprocessors have provided 32-bit performance in increasingly complex application environments for personal computers and network servers. Now the same microprocessors are available for a range of embedded applications, such as terminals, embedded PC boards, industrial control systems, scanners, printers,

medical equipment and entertainment systems. Current customers of the embedded Intel386™ processor can now take advantage of Intel486 architecture to extend the performance of their embedded designs.

# High-Performance Intel486<sup>™</sup> Processor Family

The Intel® SL Technology features in the Intel486™ processors allow system designers to build intelligent power management capabilities into hardware, making these capabilities independent of application software. Power management becomes an integral part of the system, regardless of what operating system or application is used. Power management is improved because the Intel SL Technology protects the power-management features from conflicting with other software.

The Intel486™ SX processors are enhanced with the Intel SL Technology bringing high levels of performance to lower-cost, entry-level, embedded Intel486 processor designs. Significant architectural enhancements including on-chip cache provide performance enhancements while maintaining code compatibility.

The InteIDX2™ and InteIDX4™ processors are also enhanced with the Intel SL Technology, which allows them even higher levels of performance. Such features as internal clock speed-doubling/-tripling technology on-chip cache and on-ship floating-point unit sustain the InteIDX2 and InteIDX4 processor performance levels.

### High-Performance Intel486™ SX, IntelDX2™ and IntelDX4™ Processors

FEATURES	BENEFITS
Complete 32-bit RISC integer core	Performance for the most data-intense applications
8 Kbytes on-chip unified code and data cache	Reduces access cycles to external memory
On-chip floating-point unit single-cycle instruction	Highest Intel® x86 integration reduces inter-chip communication execution
Burst data bus: 80 Mbyte/sec transfer at 25 MHz 106 Mbyte/sec at 33 MHz	For instruction prefetch and filling the internal cache
SL technology for intelligent power-management	Application-independent power management capabilities
32-bit external data bus address range	Performance
4 gigabytes of physical memory	Excellent performance and compatibility with the Intel386™ processor MMU

### High-Performance Intel486™ SX, IntelDX2™ and IntelDX4™ Processors

						SYS							CORE		BURST				
	SPEED	1/0	SERIAL	TIMERS/	STATIC	MGT	A20	DMA		CHIP	INTERRUPT	DRAM	SPEED		DTAT	INPUT			
PRODUCT	(MHZ)	PINS	PORTS	CTRS	DESIGN	MODE	GATE	CHAN	WDT	SELECT	CTLR	REFRESH	MULTI	CACHE	BUS	LEVELS	VOLTAGE	PACKAGE	TEMP
Intel486	™ Pro	ces	sor Fa	amily															
80486DX4	100	0	NO	0	YES	YES	NO	0	NO	0	NO	NO	3X CLK,	16Kb, WB	YES	CMOS,	3.3V	A168,	С
32-bit bus																5-V Tolerant		FC208	
80486DX2	50, 66	0	NO	0	YES	YES	NO	0	NO	0	NO	NO	2X CLK	8Kb, WT	YES	CMOS	5V-3.3V	A168,	С
32-bit bus																		SB208	
80486SX	33	0	NO	0	YES	YES	NO	0	NO	0	NO	NO	N/A	8Kb, WT	YES	CMOS	5V	A168,	С
32-bit bus																		KU196	

### Ultra-Low-Power Intel486™ **Processor Family**

The ultra-low-power embedded Intel486™ SX/GX processors were developed specifically for the embedded market. They bring strong performance to low-cost, entrylevel, embedded applications, where maximum energy efficiency is a high concern. These low-power technology

improvements allow for new packing options for the Intel486 processor. This is the smallest, lowest-profile Intel486 processor in the world. At 25.4 mm x 25.4 mm x 1.5 mm, the 176-lead TQFP is the same size and thickness as a United States quarter (25-cent coin)!

#### Ultra-Low-Power Intel486™ SX/GX Processors


FEATURES	BENEFITS
Dual $V_{\rm cc}$ design for standard 3.3V I/O $V_{\rm co}$ and lower core $V_{\rm cc}$	ldeal for battery-powered, portable applications
Digital phase lock loop or DDL for minimum clock start-up time	The DDL is approximately 4,000 times faster than a standard Intel486™ processor with PLL design
On-chip 8K unified code and data cache	Reduces access cycles to external memory
32-bit external data path-Intel486 SX 16-bit external data path-Intel486 GX	Multiple system design options with true 32-bit architecture
Burst data bus capable of: 44 MB/sec transfer at 25 MHz, or 59 MB/sec transfer at 33 MHz	Maintains system throughput with inexpensive DRAMS
176-lead TQFP and product packaging	Ideal for the most compact designs, this is the smallest, lowest-profile Intel486 processor in the world

#### Ultra-Low-Power Intel486™ SX/GX Processors

	00550	1/0	050141	TIME DO /	074710	SYS	***			OLUD.	INTERRUPT	2244	CORE		DT4T	BURST			
	SPEED	1/0	SERIAL	TIMERS/	STATIC	MGT	A20	DMA		CHIP	INTERRUPT	DRAM	SPEED		DTAT	INPUT			
PRODUCT	(MHZ)	PINS	PORTS	CTRS	DESIGN	MODE	GATE	CHAN	WDT	SELECT	CTLR	REFRESH	MULTI	CACHE	BUS	LEVELS	VOLTAGE	PACKAGE	TEMP
Intel486	S™ Pro	ces	sor F	amily															
80486SXSF 32-bit bus	33	0	NO	0	YES	YES	NO	0	NO	0	NO	NO	N/A	8Kb, WT	YES	CMOS	3.3V	FA176	С
80486GXSF 16-bit bus	33	0	NO	0	YES	YES	NO	0	NO	0	NO	NO	N/A	8Kb, WT	YES	CMOS	3.3V	FA176	С







### Development Tools and Support

#### Comprehensive Support for Embedded Products

Intel is proud of the wide variety of hardware and software tools available to support all phases of the development cycle. Some of the industry's leading tool suppliers are providing high-performance Windows\*-based software, evaluation boards and kits, and full-featured, real-time emulators; along with flexible, fully integrated device programming support for Intel's embedded products. Intel is committed to providing the

tools and support needed to speed the learning curve and reduce design time. To learn more about these tool suppliers and support, visit or call:

- Technical Application Design Center Support embedded@mailbox.intel.com or (800) 628-8686
- · Electronic Tools Catalog http://appzone.intel.com/toolscatalog

#### Intel Access

Intel's Developer Site: developer.intel.com

Embedded Intel® Architecture: developer.intel.com/design/intarch

Intel486™ Processors: developer.intel.com/design/intarch/intel486

Intel386™ Processors: developer.intel.com/design/intarch/intel386

Intel186 Processors: developer.intel.com/design/intarch/intel186

Other Intel Support: developer.intel.com/design/litcentr

Intel Literature Center (800) 548-4725, 7 a.m. to 7 p.m. CST (U.S. and Canada); international locations please contact your sales office

General Information Hotline (800) 628-8686 or (916) 356-3104, 5 a.m. to 5 p.m. PST

Information in this document is provided in connection with Intel products. No license, express or implied, by estoppel or otherwise, to any intellectual property rights is granted by this document. Except as provided in Intel's Terms and Conditions of Sale for such products, Intel assumes no liability whatsoever, and Intel disclaims any express or implied warranty, relating to sale and/or use of Intel products including liability or warranties relating to fitness for a particular purpose, merchantability, or infringement of any patent, copyright or other intellectual property right. Intel products are not intended for use in medical, lifesaving, or life sustaining applications. Intel may make changes to specification and product descriptions at any time, without notice.

Designers must not rely on the absence or characteristics of any features or instruction marked "reserved" or "undefined." Intel reserves these for future definition and shall have no responsibility whatsoever for conflicts or incompatibilities arising from future changes to them.

Intel, the Intel logo, Intel486, Intel386 and Intel 186/188 are trademarks or registered trademarks of Intel Corporation or its subsidiaries in the United States and other countries.

For more information, visit the Intel Web site at: developer.intel.com.



UNITED STATES AND CANADA
Intel Corporation
Robert Noyce Bldg.
2200 Mission College Blvd.
PO. Box 58119
Santa Clara, CA 95052-8119

UR

EUROPE
Intel Corporation (UK) Ltd.
Pipers Way
Swindon
Wiltshire SN3 1RJ
UK

ASIA-PACIFIC Intel Semiconductor Ltd. 32/F Two Pacific Place 88 Queensway, Central Hong Kong, SAR JAPAN Intel Kabushiki Kaisha P.O. Box 115 Tsukuba-gakuen 5-6 Tokodai, Tsukuba-shi Ibaraki-ken 305 Japan SOUTH AMERICA Intel Semiconductores do Brazil Rue Florida, 1703-2 and CJ22 CEP 04565-001 Sao Paulo-SP Brazil